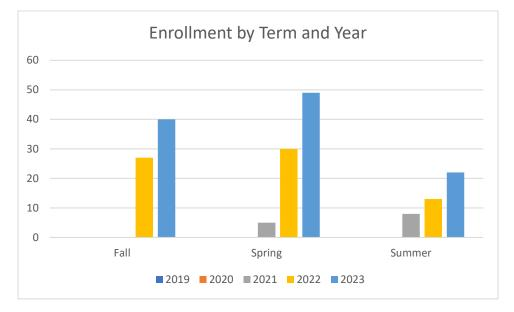
Collin County Community College District Program Review 2023-2024

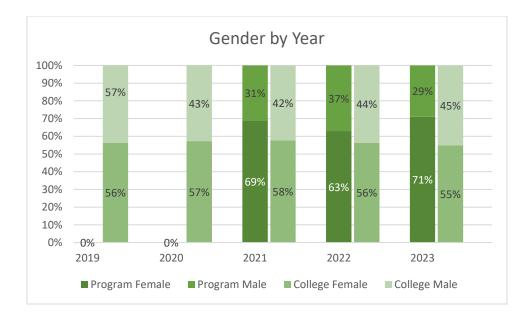
Unduplicated Enrollment in Courses by Term Academic Years 2018-2019 through 2022-2023

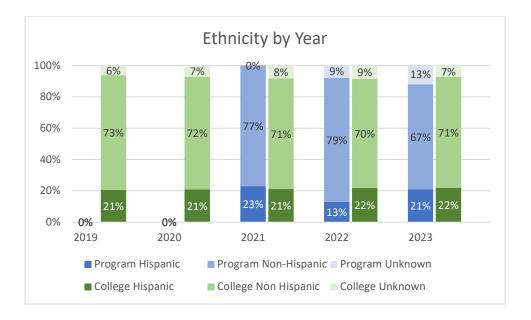
Term		Count of Enrolled Program Majors
	Academic Year 2017-2018	count of Enroneu Program Majors
Fall 2018		-
Spring 2019		-
Summer 2019		-
	Academic Year 2018-2019	
Fall 2019		-
Spring 2020		-
Summer 2020		-
	Academic Year 2019-2020	
Fall 2020		-
Spring 2021		5
Summer 2021		8
	Academic Year 2020-2021	
Fall 2021		27
Spring 2022		30
Summer 2022		13
	Academic Year 2021-2022	
Fall 2022		40
Spring 2023		49
Summer 2023		22

Note: Students counted for this measure were enrolled at Collin during the specified term and are identified based on their declared major in ZogoTech.



Collin IRO kr; 09/21/2023; page 1; j:\\IRO\Robinson\Data\2023-24\Rehabilitation Aide\Rehabilitation Aide - Unduplicated Enrollment





		Race	e by `	Year						
100%										
90%									_	
80%										
70%										
60%										
50% 40%						-		_	-	
									-	
30%										
20%										
10%								_		
0%	2019		2020		2021		2022		2023	
College White	2013	, 59%	2020	, 59%		57%	2022	56%		54%
College Not Reported or Unknown		8%	_	8%	_	9%	_	9%	_	9%
College Native Hawaiian or Pacific Islander		0%		0%		0%		0%		0%
College Multiple Races		6%		6%		6%		6%		6%
College Black or African American		13%		12%		13%		13%		13%
College Asian		13%		14%		14%		15%		16%
College American Indian or Alaskan Native		1%		1%		1%		1%		2%
Program White	0%		0%		39%		60%		57%	
Program Not Reported or Unknown	0%		0%		0%		1%		14%	
Program Native Hawaiian or Pacific Islander	0%		0%		0%		0%		1%	
Program Multiple Races	0%		0%		8%		13%		6%	
Program Black or African American	0%		0%		31%		13%		12%	
Program Asian	0%		0%		23%		13%		11%	
Program American Indian or Alaskan Native	0%		0%		0%		0%		0%	